·ı|ı.ı|ı. cısco

Cisco Industrial Ethernet 3000 Layer 2/Layer 3 Series Switches

Product overview

The Cisco[®] Industrial Ethernet 3000 Series (IE 3000 Series) is a family of Layer 2 and Layer 3 switches that bring Cisco's leadership in switching to Industrial Ethernet applications with Innovative features, robust security, and superior ease of use. The Cisco IE 3000 Series features:

- Industrial design and compliance
- · Tools for easy deployment, management, and replacement
- · Network security based on open standards
- · Integration of IT and industrial automation networks

The Cisco IE 3000 Series is an ideal product for Industrial Ethernet applications, including factory automation, energy and process control, and Intelligent Transportation Systems (ITSs).

The Cisco IE 3000 offers:

- Design for Industrial Ethernet applications, including extended environmental, shock/vibration, and surge ratings; a complete set of power input options; convection cooling; and DIN-rail or 19" rack mounting
- Support for Power over Ethernet (PoE) up to 15.4W per port
- Support for Power over Ethernet Plus (PoE+) for the PoE+ capable devices up to 30W per port
- Easy setup and management using Cisco DNA[™] Center software and the Cisco Device Manager web interface and supporting tools, including Cisco Network Assistant (CNA) and Cisco Prime LMS 4.2
- Easy switch replacement using removable memory, allowing the user to replace a switch without having to reconfigure
- High availability, guaranteed determinism, and reliable security using Cisco IOS® Software
- Recommended software configurations for industrial applications that can be applied at the touch of a button
- Compliance to a wide range of Industrial Ethernet specifications covering industrial automation, ITS, substation, railway, and other markets
- Support for IEEE1588v2, a precision timing protocol with nanosecond-level precision for high-performance applications
- Improved ring resiliency with the support of Resilient Ethernet Protocol (REP)
- Transparent IT integration with the support of Layer 3 routing protocols (IP Services)
- PROFINET v2 certification, with PROFINET conformance class B compliance
- ABB Industrial IT certification

Configurations

The Cisco IE 3000 Series software, based on Cisco IOS Software, is a rich suite of intelligent services, supporting high availability, Quality of Service (QoS), and security features.



The Cisco IE 3000 Series includes the products listed in Table 1.

Table 1. Cisco IE 3000 Switches

Description	Specification
Cisco IE-3000-4TC	 4 Ethernet 10/100 ports and 2 dual-purpose uplinks (each dual-purpose uplink port has one active port either 10/100/1000 copper or SFP fiber Support up to two expansion modules with various combinations DC input range 18VDC-60VDC Layer 2 LAN Base Image
Cisco IE-3000-4TC-E	Same as IE-3000-4TC with Layer 3 IP Services Image
Cisco IE-3000-8TC	 8 Ethernet 10/100 ports and 2 dual-purpose uplinks (each dual-purpose uplink port has one active port either 10/100/1000 copper or SFP fiber Support up to two expansion modules with various combinations DC input range 18VDC-60VDC Layer 2 LAN Base Image
Cisco IE-3000-8TC-E	Same as IE-3000-8TC with Layer 3 IP Services Image
Cisco IEM-3000-8TM=	 Expansion copper Module for Cisco IE-3000-4TC, IE-3000-8TC, IE-3000-4TC-E, and IE-3000-8TC-E switches, eight 10/100 TX ports

Description	Specification
Cisco IEM-3000-8FM=	 Expansion FX Fiber Module for Cisco IE-3000-4TC, IE-3000-8TC, IE-3000-4TC-E, and IE-3000-8TC-E switches, eight 100 FX ports
Cisco PWR-IE50W-AC=	 Expansion Power Module for Cisco IE-3000-4TC, IE-3000-8TC, IE-3000-4TC-E and IE-3000-8TC-E switches, supports input AC 100-240V/1.25A or Input DC 125-250V/1A, Output DC 24V/2.1A, DIN-Rail Mount, compatible with PWR-IE3000-AC
Cisco PWR-IE50W-AC-IEC=	 Expansion Power Module for Cisco IE-3000-4TC, IE-3000-8TC, IE-3000-4TC-E and IE-3000-8TC-E switches, supports Input AC 100-240V/1.25A 50-60Hz, Output DC 24V/2.1A, IEC Plug, DIN-Rail Mount
Cisco IEM-3000-4SM=	 Expansion SFP Module for IE-3000-4TC, IE-3000-8TC, IE-3000-4TC-E, and IE-3000-8TC-E switches, 4 100MB SFP ports Minimum IOS release 15.0(2)EY
Cisco IEM-3000-8SM=	 Expansion SFP Module for IE-3000-4TC, IE-3000-8TC, IE-3000-4TC-E, and IE-3000-8TC-E switches, 8 100MB SFP ports Minimum IOS release 15.0(2)EY

Description	Specification
Cisco IEM-3000-4PC=	 Expansion PoE module for IE-3000-4TC, IE-3000-8TC, IE-3000-4TC-E, and IE-3000-8TC-E switches, support 4 ports 10/100 PoE/PoE+. External power source is required (44-57 VDC for PoE/50-57 VDC for PoE+) Minimum IOS release 15.0(2)EY2
Cisco IEM-3000-4PC-4TC=	 Expansion PoE module for IE-3000-4TC, IE-3000-8TC, IE-3000-4TC-E, and IE-3000-8TC-E switches, support 4 ports 10/100 PoE/PoE+ and 4 ports non-PoE ports. External power source is required (44-57 VDC for PoE/50-57 VDC for PoE+) Minimum IOS release 15.0(2)EY2
Cisco PWR-IE65W-PC-AC=	 AC-DC Power Module for PoE solution, Input AC 100-240V/1.4A, 50-60Hz or Input DC 125-250V/1A. Output 54VDC/1.2 A, DIN-Rail Mount
Cisco PWR-IE65W-PC-DC=	• DC-DC Power Module for PoE solution, Input DC 18-60 V/4.3A, Output DC 54V/1.2A, DIN-Rail Mount

Industrial Ethernet applications

The new Cisco IE 3000 Series is an ideal product for a variety of Industrial Ethernet applications:

Industrial automation: The Cisco IE 3000 is designed to support a wide array of Industrial Ethernet
protocols for automation. The Cisco IE 3000 features a Programmable Logic Controller (PLC) form-factor
design with extended environmental ratings, convection cooling, DIN-rail mounting, redundant 24VDC
power input, alarm relays, and surge/noise immunity. The Cisco IE 3000 software and configuration tools
allow for easy setup, optimized for Industrial Ethernet applications (for example, EtherNet/IP). Multicast
control, traffic prioritization, and security features are specified in default templates recommended for these
protocols.

- ITS: The Cisco IE 3000 supports ITS and other applications for outdoor video and traffic or transportation systems control. The switch supports compliance to NEMA TS-2, a variety of gigabit fiber uplinks, and AC and DC power input options, while Cisco IOS Software supports critical ITS features, including Virtual LAN (VLAN), QoS, Internet Group Management Protocol (IGMP) snooping, and security Access Control Lists (ACLs).
- **Substations:** The Cisco IE 3000 is fully compliant to substation automation specifications, including IEC61850 and IEEE1613. The switch supports high-speed ring recovery; fiber access and uplink ports; AC, DC, and a variety of power input options for the substation environments.
- Other applications: The Cisco IE 3000 can be deployed in railway, military, Metro Ethernet, and other applications requiring unique environmental, form factor, or power inputs in harsh environments.

Table 2 gives the features and benefits of the Cisco IE 3000 Series. Table 3 gives the hardware specifications, and Table 4 gives the power specifications. Table 5 gives details on DNA Essentials license support, Table 6 lists supported optics, and Table 7 provides safety and compliance information.

Category	Feature/Benefit
Designed for industrial applications	 Extended temperature, vibration, shock and surge, and noise immunity ratings comply to specifications for automation, ITS, and substation environments. Compact, PLC-style form factor is ideal for deployment in industrial environments. DIN-rail, wall, and 19" rack mount options allow for deployments in a variety of control systems. Variety of power input options covers a wide range of power requirements for Industrial Ethernet applications Up to 300 deployment configurations, supporting a range of access port densities, copper and fiber uplinks, fiber access ports, and power input, deliver flexibility in deployment. Support for SFP modules provides uplink connectivity supporting 100BASE-LX, 100BASE-FX, 1000BASE-SX, 1000BASE-LX, 100BASE-SE, 2005, 2
	 Alarm relay contacts can be used for an external alert system.
Ease of deployment, management, and replacement	Cisco DNA [™] Center enables centralized network management with automation and assurance features. Cisco IE 3000 Series supports DNA Essentials subscription licenses with 3- and 5-year term options. <u>https://www.cisco.com/c/en/us/products/cloud-systems-management/dna-center/datasheet-listing.html</u> Cisco Express Setup simplifies initial configuration with a web browser, eliminating the need for more complex terminal emulation programs.
	 Cisco Smartports templates provide the option to apply a default global or interface-level macro with a recommended configuration, allowing the user to easily set up the switch in a configuration optimized for the specific application.
	 Smartports templates for EtherNet/IP provide an optimized setup for these Industrial Ethernet protocols at the touch of a button.
	 Swappable Flash memory is ideal for quick and easy switch replacement. Memory can be moved from one switch to another, so a switch can be replaced without the need to reconfigure software features.
	 The Cisco IE 3000 can be managed by PROFINET based management tools. The IE 3000 has PROFINET v2 certification, with PROFINET conformance class B compliance. The IE3000 supports PROFINET QoS on PROFINET default VLAN to prioritize PROFINET real time packets
	 Simple Network Management Protocol (SNMP) (v1/v2/v3) support allows for management using traditional IT-based management tools, including CiscoWorks.
	• Device Manager allows web-based switch configurations.
	 DHCP port-based allocation retains the IP address on a per port basis and simplifies the end-host replacement in an industrial setting.
	HTTPS access
	• Embedded Event Manager (EEM) provides real-time network event detection and on board automation
	 Cisco Network Assistant (CNA) is a no-charge, Windows-based application that simplifies the administration of networks of up to 250 users. It supports the Cisco IE 3000 and a wide range of Cisco Catalyst[®] intelligent switches. With CNA, users can manage Cisco Catalyst switches and launch the device managers of Cisco integrated services routers and Cisco Aironet[®] WLAN access points. Configuration wizards need just a few user inputs to automatically configure the switch to optimally handle different types of traffic: control, voice, video, multicast, and high-priority data. For detailed CNA support information, please go to https://www.cisco.com/en/US/products/ps5931/prod_release_notes_list.html
	 Cisco Prime LMS support. For detailed information, please go to https://www.cisco.com/en/US/products/ps11200/products_device_support_tables_list.html

Table 2. Features and benefits of Cisco IE 3000 Series

Category	Feature/Benefit
Availability and scalability	 Virtual LANs (VLANs) allow for logical segmentation for a network for optimal use of bandwidth.
,	• 802.1g trunking.
	 QoS classifies and prioritizes data, guaranteeing determinism for mission-critical data.
	 IGMPv3 snooping provides fast client joins and leaves of multicast streams and limits bandwidth-intensive traffic to only the requestors. An additional querier allows this operation in a Laver 2 only environment.
	 IGMP filtering provides multicast authentication by filtering out no subscribers and limits the number of concurrent multicast streams available per port.
	 Per-port broadcast, multicast, and unicast storm control prevents faulty end stations from degrading overall systems performance.
	 IEEE 802.1d Spanning Tree Protocol support for redundant backbone connections and loop-free networks simplifies network configuration and improves fault tolerance.
	 EtherChannel LACP support for quick recovery and bandwidth utilization.
	FlexLinks for fast recovery.
	• Cisco Hot Standby Router Protocol (HSRP) is supported to create redundant, failsafe routing topologies.
	 Resilient Ethernet Protocol, scalable up to 130 nodes with a very fast convergence, 50ms.
Security	 IEEE 802.1x with VLAN assignment, guest VLAN, and voice VLAN allows dynamic port-based security, providing user authentication.
	• Port-based ACLs for Layer 2 interfaces allow application of security policies on individual switch ports.
	 MAC address filtering prevents the forwarding of any type of packet with a matching MAC address.
	 Secure Shell (SSH) Protocol v2 and SNMPv3 provide network security by encrypting administrator traffic during Telnet and SNMP sessions. SSHv2 and the cryptographic version of SNMPv3 require a special cryptographic software image because of U.S. export restrictions.
	 TACACS+ and RADIUS authentication enable centralized control of the switch and restrict unauthorized users from altering the configuration.
	• MAC address notification allows administrators to be notified of users added to or removed from the network.
	 Dynamic Host Configuration Protocol (DHCP) snooping allows administrators to help ensure consistent mapping of IP to MAC addresses. This can be used to prevent attacks that attempt to poison the DHCP binding database and to rate limit the amount of DHCP traffic that enters a switch port.
	• DHCP Interface Tracker (Option 82) augments a host IP address request with the switch port ID.
	 Port security secures the access to an access or 802.1q trunk port based on MAC address.
	 After a specific time frame, the aging feature removes the MAC address from the switch to allow another device to connect to the same port.
	 Trusted Boundary provides the ability to trust the QoS priority settings if an IP phone is present and to disable the trust setting if the IP phone is removed, thereby preventing a malicious user from overriding prioritization policies in the network.
	 Up to 512 ACLs are supported, with two profiles: Security (384 Security ACL entries and 128 QoS policies) and QoS (128 Security ACL entries and 384 QoS polices).
	Cisco standard and extended IP security router ACLs define security policies on routed interfaces for control- plane and data-plane traffic.
	 Dynamic ARP Inspection helps ensure user integrity by preventing malicious users from exploiting the insecure nature of the ARP protocol.
	 DHCP Snooping prevents malicious users from spoofing a DHCP server and sending out bogus addresses. This feature is used by other primary security features to prevent a number of other attacks such as ARP poisoning.
	 IP source guard prevents a malicious user from spoofing or taking over another user's IP address by creating a binding table between client's IP and MAC address, port, and VLAN.
	 Support for private VLANs and SXP (SGT Exchange Protocol).
High-performance IP routing	 Inter-VLAN IP routing for full Layer 3 routing between 2 or more VLANs.
	• Basic IP unicast routing protocols (static, Routing Information Protocol Version 1 [RIPv1], RIPv2 and RIPng).
	 Advanced IP unicast routing protocols (Open Shortest Path First [OSPF], Interior Gateway Routing Protocol [IGRP], Enhanced IGRP [EIGRP], Border Gateway Protocol Version 4 [BGPv4], and Intermediate System-to- Intermediate System [IS-IS]) are supported for load balancing and constructing scalable LANs.
	 Protocol Independent Multicast (PIM) for IP multicast routing is supported, including PIM Sparse Mode (PIM- SM), PIM Dense Mode (PIM-DM), and PIM sparse-dense mode.
	Cisco Express Forwarding hardware routing architecture delivers extremely high-performance IP routing.
	 IPv6 routing (OSPFv6 and EIGRPv6) support in hardware for maximum performance. Policy Based Bouting (PBP) allows supports control by facilitating flow redirection regardless of the routing
	 Policy-Based Routing (PBR) allows superior control by facilitating flow redirection regardless of the routing protocol configured.
	 HSRP provides dynamic load balancing and failover for routed links; up to 32 HSRP links supported per unit. Support for 1000 multicast groups.
	 Support for 1000 multicast groups. VRF-Lite virtualization.

Table 3.	Cisco IE 3000 Series switch hardware

Description	Specification
Performance	 Wire-speed switching, 16 Gbps switching fabric Forwarding rate based on 64-byte packets: 6.5 Mpps 128 MB DRAM 64 MB Compact Flash memory Configurable up to 8000 MAC addresses (Layer 2) Configurable up to 2000 MAC addresses (Layer 3) Configurable up to 256 IGMP multicast groups (Layer 2) Configurable up to 1000 IGMP groups and multicast routes (Layer 3) Configurable up to 3,000 unicast routes (Layer 3) Support jumbo frames up to 9018 bytes on Gigabit uplink port and mini-jumbo frame (system MTU) up to 1998 bytes on both 10/100/1000 ports
Connectors and cabling	 10BASE-T ports: RJ-45 connectors, two-pair Category 3, 4, or 5 Unshielded Twisted-Pair (UTP) cabling 100BASE-TX ports: RJ-45 connectors, two-pair Category 5 UTP cabling 1000BASE-T ports: RJ-45 connectors, four-pair Category 5 UTP cabling 1000BASE-SX, -LX/LH, -ZX SFP-based ports: LC fiber connectors (single/multimode fiber) 100BASE-LX10, -FX: LC fiber connectors (single/multimode fiber)
Indicators	 Per-port status LED: Link integrity, disabled, activity, speed, full-duplex indications System-status LED: System, link status, link duplex, link speed, indications
Dimensions (H x W x D)	 Cisco IE-3000-4TC, Cisco IE-3000-4TC-E: 6.0"W x 5.8"H x 4.4"D (152mm W x 147mm H x 112mm D) Cisco IE-3000-8TC, Cisco IE-3000-8TC-E: 6.0"W x 5.8"H x 4.4"D (152mm W x 147mm H x 112mm D) Cisco IEM-3000-8TM=: 3.5"W x 5.8"H x 4.4"D (89mm W x 147mm H x 112mm D) Cisco IEM-3000-8FM=: 3.5"W x 5.8"H x 4.4"D (89mm W x 147mm H x 112mm D) Cisco IEM-3000-4SM=: 3.5"W x 5.8"H x 4.4"D (89mm W x 147mm H x 112mm D) Cisco IEM-3000-4SM=: 3.5"W x 5.8"H x 4.4"D (89mm W x 147mm H x 112mm D) Cisco IEM-3000-4SM=: 3.5"W x 5.8"H x 4.4"D (89mm W x 147mm H x 112mm D) Cisco IEM-3000-4PC=: 3.5"W x 5.8"H x 4.4"D (89mm W x 147mm H x 112mm D) Cisco IEM-3000-4PC=: 3.5"W x 5.8"H x 4.4"D (89mm W x 147mm H x 112mm D) Cisco IEM-3000-4PC=: 3.5"W x 5.8"H x 4.4"D (89mm W x 147mm H x 112mm D) Cisco IEM-3000-4PC=: 2.0"W x 5.8"H x 4.4"D (89mm W x 147mm H x 112mm D) Cisco PWR-IE50W-AC=: 2.0"W x 5.8"H x 4.4"D (51mm W x 147mm H x 112mm D) Cisco PWR-IE50W-AC-IEC=: 2.0"W x 5.8"H x 4.4"D (51mm W x 147mm H x 112mm D) Cisco PWR-IE65W-PC-AC=: 2.6"W x 5.9"H x 4.6"D (66mm W x 150mm H x 117mm D) Cisco PWR-IE65W-PC-DC=: 2.6"W x 5.9"H x 4.6"D (66mm W x 150mm H x 117mm D)
Weight	 Cisco IE-3000-4TC, Cisco IE-3000-4TC-E: 4.4 lb (2.0 kg) Cisco IE-3000-8TC, Cisco IE-3000-8TC-E: 4.4 lb (2.0 kg) Cisco IEM-3000-8TM=: 2.2 lb (1.0 kg) Cisco IEM-3000-8FM=: 3.2 lb (1.45 kg) Cisco IEM-3000-4SM=: 2.5 lb (1.1 Kg) Cisco IEM-3000-4SM=: 3.0 lb (1.38 Kg) Cisco IEM-3000-4PC=: 2.4 (1.08 Kg) Cisco IEM-3000-4PC-4TC=: 2.5 (1.16 Kg) Cisco PWR-IE50W-AC=: 1.4 lb (0.65 kg) Cisco PWR-IE65W-PC-DC=: 2.6 (1.18 Kg) Cisco PWR-IE65W-PC-AC=: 2.7 (1.24 Kg)
Operating environment	 Operating temperature: -40C to +75C -40C to +70C (Vented Enclosure – 40 LFM Air Flow) -40C to +60C (Sealed Enclosure – 0 LFM Air Flow) -24C to +75C (Fan or Blower equipped Enclosure – 200 LFM Air Flow) -40C to +85C (IEC 60068-2-2 Environmental Type Testing – 16 hours) Storage temperature: -40C to +85C Operating relative humidity: 10 to 95% (non-condensing) Operating altitude: Up to 13,000 ft (3963m) Storage altitude: Up to 15,000 ft (4573m)

Description	Specification
Mean Time Between Failures	• Cisco IE-3000-4TC, Cisco IE-3000-4TC-E: 363,942
(MTBF)	• Cisco IE-3000-8TC, Cisco IE-3000-8TC-E: 329,451
	• Cisco IEM-3000-8TM=: 926,999
	• Cisco IEM-3000-8FM=: 264,689
	• Cisco IEM-3000-4SM=: 8,887,990
	• Cisco IEM-3000-8SM=: 7,732,890
	• Cisco IEM-3000-4PC=: 1,494,990
	• Cisco IEM-3000-4PC-4TC=: 1,291,440
	• Cisco PWR-IE50W-AC=: 1,662,359
	• Cisco PWR-IE50W-AC-IEC=: 1,662,359
	• Cisco PWR-IE65W-PC-DC=: 2,468,430
	• Cisco PWR-IE65W-PC-AC=: 2,488,401

Table 4. Power specifications for Cisco IE 3000 Series switches

Description	Specification
Maximum power consumption	 Cisco IE-3000-4TC, Cisco IE-3000-4TC-E: 15.1W Cisco IE-3000-8TC, Cisco IE-3000-8TC-E: 15.7W Cisco IEM-3000-8TM=: 2.8W Cisco IEM-3000-8FM=: 10.1W Cisco IEM-3000-4SM=: 7.6W Cisco IEM-3000-8SM=: 12.2W Cisco IEM-3000-4PC=: 7.3W Cisco IEM-3000-4PC-4TC=: 7.9W
Input voltage and currents supported	 Cisco IE-3000-4TC, Cisco IE-3000-8TC, 18-60VDC Cisco IEM-3000-4PC=, IEM-3000-4PC-4TC=: 44-57V input Cisco PWR-IE50W-AC=: 100-240VAC/1.25A or 125-250VDC/1A Cisco PWR-IE50W-AC-IEC=: 100-240VAC/1.25A, 50-60Hz Cisco PWR-IE65W-PC-DC=: 18-60VDC/4.3A Cisco PWR-IE65W-PC-AC=: 100-240VAC/1.4A or 125-250V/1A
Power rating	 Cisco IE-3000-4TC, Cisco IE-3000-4TC-E: .05KVA Cisco IE-3000-8TC, Cisco IE-3000-8TC-E: .05KVA

Table 5. Cisco IE 3000 DNA Essentials

Feature	Description
Cisco DNA Center	Discovery, topology, inventory, software image management
Visibility	DNA assurance, Device 360
Day-zero network bring-up automation	Cisco Network Plug-and-Play application

Table 6. SFP transceivers support for Cisco IE 3000 Series switches

Part number	Specification	SFP type	Max distance	Cable type	Temp range	DOM support
GLC-FE-100FX-RGD=	100BASE-FX	FE	2km	MMF	IND	Yes
GLC-FE-100LX-RGD	100BASE-LX10	FE	10km	SMF	IND	Yes
GLC-FE-T-I=	100BASE-T	FE	100m	Copper	IND	NA
GLC-FE-100FX=	100BASE-FX	FE	2km	MMF	СОМ	No
GLC-FE-100LX=	100BASE-LX10	FE	10km	SMF	СОМ	No
GLC-FE-100EX=	100BASE-EX	FE	40km	SMF	СОМ	No
GLC-FE-100ZX=	100BASE-ZX	FE	80km	SMF	СОМ	No
GLC-FE-100BX-D=	100BASE-BX10	FE	10km	SMF	СОМ	No

Part number	Specification	SFP type	Max distance	Cable type	Temp range	DOM support
GLC-FE-100BX-U=	100BASE-BX10	FE	10km	SMF	СОМ	Yes
GLC-SX-MM-RGD=	1000BASE-SX	GE	550m	MMF	IND	Yes
GLC-LX-SM-RGD=	1000BASE-LX/LH	GE	550m/10km	MMF/SMF	IND	Yes
GLC-ZX-SM-RGD=	1000BASE-ZX	GE	70km	SMF	IND	Yes
GLC-BX40-U-I=	1000BASE-BX40	GE	40km	SMF	IND	Yes
GLC-BX40-D-I=	1000BASE-BX40	GE	40km	SMF	IND	Yes
GLC-BX40-DA-I=	1000BASE-BX40	GE	40km	SMF	IND	Yes
GLC-BX80-U-I=	1000BASE-BX80	GE	80km	SMF	IND	Yes
GLC-BX80-D-I=	1000BASE-BX80	GE	80km	SMF	IND	Yes
GLC-SX-MMD=	1000BASE-SX	GE	550m	MMF	EXT	Yes
GLC-LH-SMD=	1000BASE-LX/LH	GE	550m/10km	MMF/SMF	EXT	Yes
GLC-EX-SMD=	1000BASE-EX	GE	40km	SMF	EXT	Yes
GLC-ZX-SMD=	1000BASE-ZX	GE	70km	SMF	EXT	Yes
GLC-BX-D=	1000BASE-BX10	GE	10km	SMF	СОМ	Yes
GLC-BX-U=	1000BASE-BX10	GE	10km	SMF	СОМ	Yes
CWDM-SFP-xxxx= (8 freq)	CWDM 1000BASE-X	GE		SMF	COM	Yes
DWDM-SFP-xxxx= (40 freq)	DWDM 1000BASE-X	GE		SMF	СОМ	Yes
SFP-GE-S=	1000BASE-SX	GE	550m	MMF	EXT	Yes
SFP-GE-L=	1000BASE-LX/LH	GE	550m/10km	MMF/SMF	EXT	Yes
SFP-GE-Z=	1000BASE-ZX	GE	70km	SMF	EXT	Yes
GLC-SX-MM=	1000BASE-SX	GE	550m	MMF	СОМ	No
GLC-LH-SM=	1000BASE-LX/LH	GE	550m/10km	MMF/SMF	СОМ	No
GLC-ZX-SM=	1000BASE-ZX	GE	70km	SMF	СОМ	Yes
GLC-TE=	1000BASE-T	GE	100m	Copper	EXT	NA
GLC-T=	1000BASE-T	GE	100m	Copper	СОМ	NA
GLC-T-RGD=	1000BASE-T	GE	100m	Copper	IND	NA

Note: For DOM support and for first software release supporting SFP, refer to

https://www.cisco.com/en/US/products/hw/modules/ps5455/products_device_support_tables_list.html.

^{*}If nonindustrial EXT, COM) SFPs are used, the switch operating temperature must be derated.

Table 7. Compliance specification

Description	Specification
Standard safety certifications	 UL 60950-1 CSA C22.2 No. 60950-1 TUV/GS to EN 60950-1 CB to IEC 60950-1 with all country deviations NOM
Mechanical stability	IEC 60628-2-27 Shock 20g (operational), 30g (nonoperational)
Electromagnetic emissions	 FCC Part 15 Class A EN 55022 CISPR 22 CISPR11 VCCI Class A AS/NZS 3548 Class A CNS 13438 Class A KN 22 Class A

Description	Specification
Electromagnetic immunity	 EN 55024 AS/NZS CISPR 24 KN 24 IEC/EN 61000-4-2 (Electro Static Discharge) IEC/EN 61000-4-3 (Radiated Immunity) IEC/EN 61000-4-3 (Radiated Immunity) IEC/EN 61000-4-4 (Fast Transients) IEC/EN 61000-4-5 (Surge) IEC/EN 61000-4-6 (Conducted Immunity) IEC/EN 61000-4-8 (Power Frequency Magnetic Field Immunity) IEC/EN 61000-4-9 (Pulse Magnetic Field Immunity) IEC/EN 61000-4-10 (Oscillatory Magnetic Field Immunity) IEC/EN 61000-4-11 (AC power Voltage Immunity) IEC/EN 61000-4-16 (Low Frequency Conducted CM Disturbances) IEC/EN 61000-4-17 (Ripple on DC Input Power) IEC/EN 61000-4-18 (Damped Oscillatory Wave) IEC/EN 61000-4-29 (Voltage Dips Immunity, DC power) IEEE C37.90 (Surge) IEEE C37.90.1 (Fast Transients) IEEE C37.90.2 (Radiated Immunity) IEEE C37.90.3 (Electro Static Discharge)
Industry specifications	 EN 61131-2 Programmable Controllers (EMC/EMI, environmental, mechanical) IEEE 1613 Power Station and Substation Networking Devices IEC 61850-3 Power Station and Substation Communication Networks and Systems EN 61326-1 Electrical Equipment for Measurement, Control and Laboratory Use - EMC EN 61000-6-1 Immunity for Light Industrial Environments EN 61000-6-2 Immunity for Industrial Environments EN 61000-6-4 Emissions for Industrial Environments TS 61000-6-5 EMC Immunity for Power Station and Substation EN 50155 Railway, Electronic Equipment on Rolling Stock (EMI/EMC, environmental, mechanical) EN 50121-3-2 Railway, Electromagnetic Compatibility on Rolling Stock EN 60945 Maritime Navigation and Radio-communication Equipment and Systems IEC 60533 Shipboard Electrical and Electronic Installation EMC Marine Type Approval (BV, DNV, Korean Register, Lloyd Register) NEMA TS-2 (EMC, environmental, mechanical) ABB Industrial EtherNet/IP support PROFINETv2 support Directive 2011/65/EU RoHS IP20
Hazardous locations	 UL/CSA 60079-0, -15 (Class 1, Div 2 A-D) (requires cabinet enclosure) EN 60079-0, -15 ATEX Certification (Class 1, Zone 2 A-D) (requires cabinet enclosure) IEC 60079-0, -15 (Test report only) (requires cabinet enclosure) UL 508 CSA C22.2 No. 142
Compliance marking	 UL/CSA CE (Europe) C-Tick (Australia/New Zealand) KCC (Korea) ANATEL (Brazil) China RoHS
Operating temperature	 -40 C to +70 C (vented enclosure operating) -40 C to +60 C (sealed enclosure operating) -34 C to +75 C (fan or blower-equipped enclosure operating) -40 C to +85 C (IEC Environmental Type Testing, 16 hours) Operational altitude: Up to 13,000 ft

Description	Specification
Storage temperature	 -40 C to +85 C (storage temperature) Storage altitude: Up to 15,000 ft
Humidity	Relative humidity: 5% to 95% non-condensing
Telco	Common Language Equipment Identifier (CLEI) code
Warranty	Five year limited warranty

Service and support

Cisco is committed to minimizing Total Cost of Ownership (TCO). The company offers a portfolio of technical support services to help ensure that its products operate efficiently, remain highly available, and benefit from the most up- to-date system software. The services and support programs described in Table 8 are available as part of the Cisco Desktop Switching Service and Support solution and are available directly from Cisco and through resellers.

Service and support	Features	Benefits
Advanced Services		
 Cisco Total Implementation Solutions (TIS), available direct from Cisco Cisco Packaged TIS, available through resellers Cisco SMARTnet[®] and SMARTnet Onsite support, available direct from Cisco Cisco Packaged SMARTnet support program, available through resellers Cisco SMB Support Assistant 	 Project management Site survey, configuration, and deployment Installation, text, and cutover Training Major moves, adds, and changes Design review and product staging Access to software updates 24 hours Web access to technical repositories Telephone support through the Cisco Technical Assistance Center (TAC) Advance replacement of hardware parts 	 Supplements existing staff Helps ensure that functions meet needs Mitigates risk Helps enable proactive or expedited issue resolution Lowers TCO by taking advantage of Cisco expertise and knowledge Minimizes network downtime

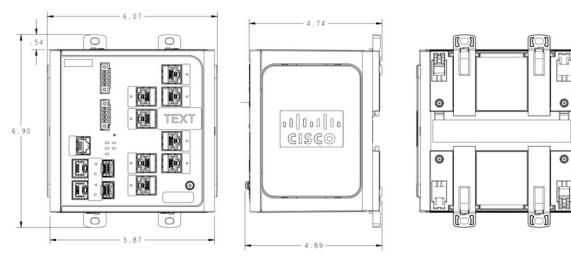
Ordering information

Table 9 gives ordering information for the Cisco IE 3000 Series.

 Table 9.
 Ordering Information for Cisco IE 3000 Series

Description	Specification
IE-3000-4TC	Industrial Ethernet switch
	 4 Ethernet 10/100 ports and 2 dual-purpose uplinks (each dual-purpose uplink port has 1 10/100/1000 Ethernet port and 1 SFP-based Gigabit Ethernet port, 1 port active)
	 Each switch supports 2 Cisco modules, 1 Cisco IEM-3000-8FM= module, or 1 Cisco IEM-3000-8TM= module and 1 Cisco IEM-3000-8FM= module
	Layer 2 LAN Base image installed
IE-3000-8TC	Industrial Ethernet switch
	 8 Ethernet 10/100 ports and 2 dual-purpose uplinks (each dual-purpose uplink port has 1 10/100/1000 Ethernet port and 1 SFP-based Gigabit Ethernet port, 1 port active)
	• Each switch supports 2 Cisco IEM-3000-8TM= modules, 1 Cisco IEM-3000-8FM= module, or 1 Cisco IEM-3000- 8TM= module and 1 Cisco IEM-3000-8FM= module
	Layer 2 LAN Base image installed
IE-3000-4TC-E	Industrial Ethernet switch
	 4 Ethernet 10/100 ports and 2 dual-purpose uplinks (each dual-purpose uplink port has 1 10/100/1000 Ethernet port and 1 SFP-based Gigabit Ethernet port, 1 port active)
	 Each switch supports 2 Cisco modules, 1 Cisco IEM-3000-8FM= module, or 1 Cisco IEM-3000-8TM= module and 1 Cisco IEM-3000-8FM= module
	Layer 3 IP Services image installed

Description	Specification
IE-3000-8TC-E	 Industrial Ethernet switch 8 Ethernet 10/100 ports and 2 dual-purpose uplinks (each dual-purpose uplink port has 1 10/100/1000 Ethernet port and 1 SFP-based Gigabit Ethernet port, 1 port active) Each switch supports 2 Cisco IEM-3000-8TM= modules, 1 Cisco IEM-3000-8FM= module, or 1 Cisco IEM-3000-8TM= module and 1 Cisco IEM-3000-8FM= module Layer 3 IP Services image installed
IEM-3000-8TM=	 Expansion Copper module for Cisco IE-3000-4TC and IE-3000-8TC switches 8 10/100 TX ports
IEM-3000-8FM=	 Expansion Fiber module for Cisco IE-3000-4TC and IE-3000-8TC switches 8 100 FX ports
IEM-3000-4SM=	 Expansion SFP module for Cisco IE-3000-4TC and IE-3000-8TC switches 4 100M SFP ports
IEM-3000-8SM=	 Expansion SFP module for Cisco IE-3000-4TC and IE-3000-8TC switches 8 100M SFP ports
IEM-3000-4PC=	 Expansion PoE/PoE+ module for Cisco IE-3000-4TC and IE-3000-8TC switches 4 10/100 PoE/PoE+ ports External PoE power source (44-57 VDC for PoE/50-57 VDC for PoE+)
IEM-3000-4PC-4TC=	 Expansion PoE/PoE+ module for Cisco IE-3000-4TC and IE-3000-8TC switches 4 non-PoE ports and 4 10/100 PoE/PoE+ ports External PoE power source (44-57 VDC for PoE/50-57 VDC for PoE+)
PWR-IE50W-AC=	Expansion power module for IE-3000-4TC and IE-3000-8TC switches
PWR-IE50W-AC-IEC=	• Expansion power module for IE-3000-4TC and IE-3000-8TC switches
PWR-IE65W-PC-AC=	AC-DC, 54VDC power module to support 65 watts for PoE/PoE+ modules
PWR-IE65W-PC-DC=	DC-DC, 54VDC power module to support 65 watts for PoE/PoE+ modules
CAB-SM-LCSC-1M	1m-fiber single-mode LC-to-SC connectors
CAB-SM-LCSC-5M	5m-fiber single-mode LC-to-SC connectors
CF-IE3000=	IE 3000 Compact Flash
PWR-IE3000-CLP=	IE 3000 Power Transformer Spare connector clip
PWR-IE3000-CNCT=	IE 3000 Power Spare connector
LPNL-IE3000=	IE 3000 Left Panel Spare
RPNL-IE3000=	IE 3000 Right Panel Spare
DINCLP-IE3000=	Din-rail clip 4 pack Spare
BMP-IE3000=	Din-rail clip bumper 4 pack Spare
STK-RACKMNT-2955=	Din-rail adapter for rack mounting
IE-SW-SPARE	Spare IOS software upgrade part number (L2 to L3 features)
IE3000-DNA-E-L	DNA Essentials license
IE3000-DNA-E-L-3Y	DNA Essentials 3-year term license option
IE3000-DNA-E-L-5Y	DNA Essentials 5-year term license option



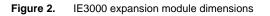
Front view

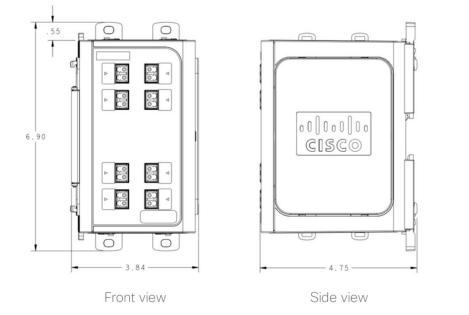
IE3000 base module dimensions

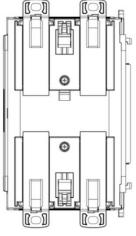
Figure 1.

Side view

Rear view







Rear view

For more information about Cisco products, contact:

- United States and Canada: 800 553-6387
- Europe: 32 2 778 4242
- Australia: 612 9935 4107
- Other: 408 526-7209
- URL: <u>https://www.cisco.com</u>

...... CISCO

Americas Headquarters

Cisco Systems, Inc.

San Jose, CA

Cisco Capital

Flexible payment solutions to help you achieve your objectives.

Cisco Capital makes it easier to get the right technology to achieve your objectives, enable business transformation and help you stay competitive. We can help you reduce the total cost of ownership, conserve capital, and accelerate growth. In more than 100 countries, our flexible payment solutions can help you acquire hardware, software, services and complementary third-party equipment in easy, predictable payments. Learn more.

> **Europe Headquarters** Cisco Systems International BV Amsterdam, The Netherlands

Cisco has more than 200 offices worldwide. Addresses, phone numbers, and fax numbers are listed on the Cisco Website at https://www.cisco.com/go/offices.

Asia Pacific Headquarters

Singapore

Cisco Systems (USA) Pte. Ltd.

Cisco and the Cisco logo are trademarks or registered trademarks of Cisco and/or its affiliates in the U.S. and other countries. To view a list of Cisco trademarks, go to this URL: https://www.cisco.com/go/trademarks. Third-party trademarks mentioned are the property of their respective owners. The use of the word partner does not imply a partnership relationship between Cisco and any other company. (1110R)

Printed in USA